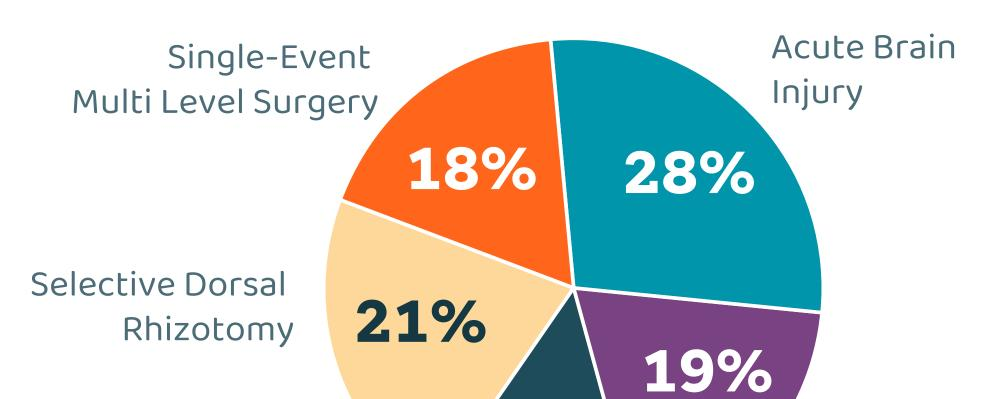
# Acute Inpatient Rehabilitation Program, 2022



#### **Patients We Serve**

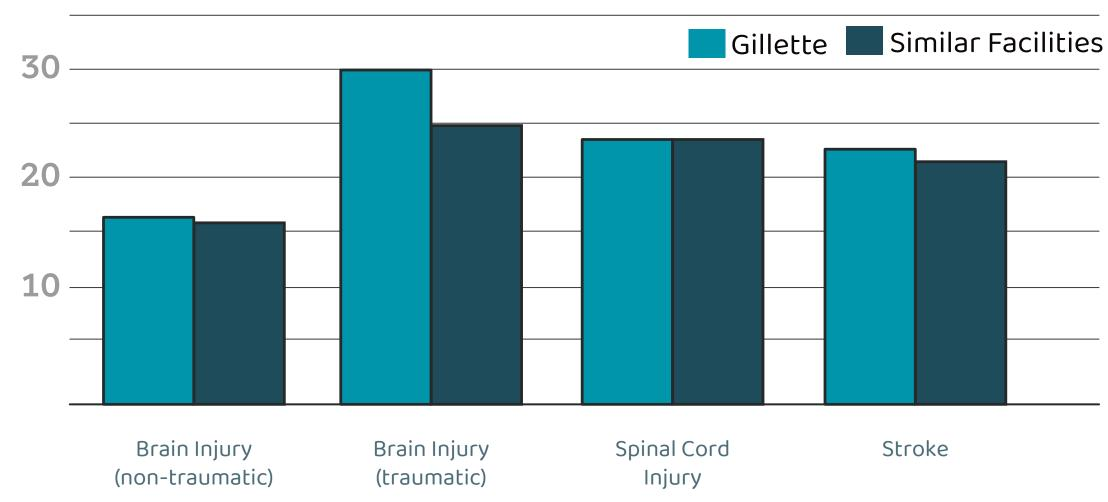




AGE	% Served
0-3	7%
3+ to 5	14%
5+ to 7	14%



#### Our Patient Functional Gain Through Inpatient Rehab Program



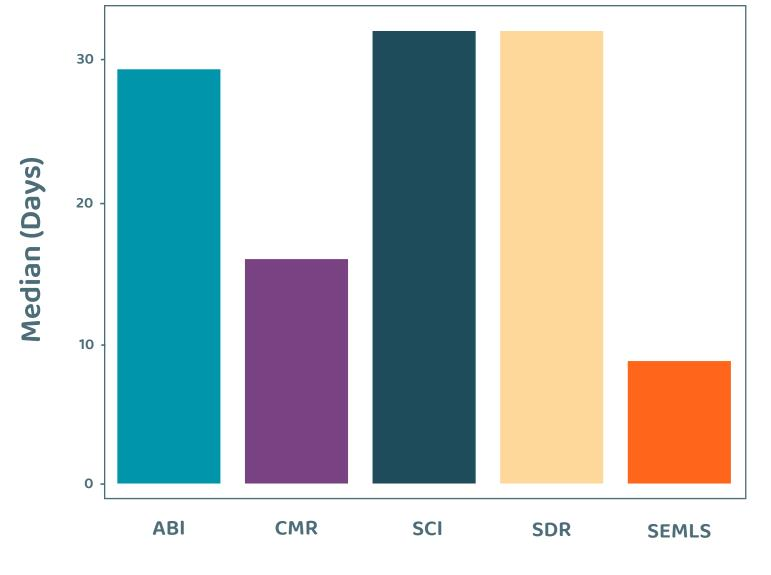
Children admitted into Gillette's pediatric acute rehab program demonstrated progress based on the WeeFIM assessment. Activities such as walking, taking care of themselves, communicating and thinking skills are rated. Patients are assessed at time of admission and again at discharge to determine WeeFIM gains.

#### Quotes from our patients

The great people! Everyone is so amazing- thank you :)

7+ to 10	18%	
10+ to 13	12%	
13+ to 16	23%	
Older than 16	11%	

#### Median Length of Stay



**Reason for Admission** 



## **3.77** Patient Satisfaction

MedTel Patient and Family Satisfaction Score (on a 4 point scale)

Best thing about being here was:

Getting to join my class virtually for circle time in the afternoon, using the pool, and using the Lokomat.

All of the doctors stopped talking and listened to me.



### Discharge to Home

96% of children were discharged to a home setting, exceeding other hospitals in the nation.

#### Source: Gillette Inpatient Rehabilitation Unit Data 2022